H-1B PERFORMANCE REPORTING TOOLKIT

America's Promise (AP), Strengthening Working Families Initiative (SWFI), and TechHire Partnership (TechHire) *

*For H-1B grants with start dates July 1st, 2016 and later

Prepared By
United States Department of Labor
Employment and Training Administration
Office of Workforce Investment.
Division of Strategic Investments

Table of Contents

H-1B Grants Performance Reporting Toolkit	1
About This Toolkit	1
Before You Begin	1
Assembling Your H-1B Grant Performance Reporting Team	3
Establishing Staff Roles and Responsibilities	3
FAQs	
Section 1: H-1B Grants Performance Reporting Requirements	6
H-1B Quarterly Progress Reports	ε
Quarterly Submission Process	6
Section 2: H-1B Data Elements	
Section 3: Establishing Your Process for Performance Reporting	8
Determining Participant Eligibility	g
Collecting Participant Data	10
Tracking Participant Data	13
Section 4: Developing Data Files for Performance Reporting	15
Section 5: Accessing the H-1B Workforce Integrated Performance System (WIPS)	16
FAQs	18
H-1B Grants Performance Reporting Technical Assistance Resources	19
Performance Policy Guidance for H-1B Grants	19
Performance Reporting Technical Assistance	10

Dear H-1B America's Promise (AP), Strengthening Working Families Initiative (SWFI), and TechHire Partnership (TechHire) Grantees:

We are happy to present this H-1B Performance Reporting Toolkit.

As a supplement to H-1B Grants Performance Reporting Handbook & Workforce Integrated Performance System (WIPS) Reporting Guidance (H-1B Performance Handbook), this toolkit is designed to support H-1B grantees in preparing and submitting their quarterly progress reports to the Department of Labor (DOL), Employment and Training Administration (ETA). This technical assistance tool is designed specifically for H-1B grant program staff such as data entry and IT personnel, case managers, program managers, and directors; including training and supportive service partners, who are responsible for tracking participant records, creating grantee data files, uploading data files, and submitting quarterly progress reports.

About This Toolkit

The purpose of this toolkit is to support your quarterly progress reporting process. From pre-recorded tutorials, webinar recordings, and frequently asked questions (FAQs), you will have the tools you need to ensure success with your program's quarterly progress reporting efforts.

Throughout this document, be on the lookout for these key sources for additional information. We'll continue to update this document as additional performance reporting technical assistance (TA) resources are released.

Resource Alerts, Hot Tips! Checklists and Knowledge Checks!

These are related quick links to additional resources available in the H-1B TechHire, SWFI, and America's Promise Communities of Practice (CoP). Look for these key textboxes to ensure you have everything you need to report performance effectively.

RESOURCE ALERT!

PERFORMANCE RESOURCES

H-1B Performance Reporting Resource
Page

H-1B Performance Reporting Handbook

H-1B Intro to Performance Reporting Webinar

H-1B GRANT PROGRAM CoP

H-1B America's Promise Community of Practice

H-1B SWFI Community of Practice

H-1B TechHire Community of Practice

Before You Begin

Organize your key H-1B Performance Reporting policy guidance documents together in a centralized location so they are readily accessible to you and your staff. This toolkit is your performance reporting roadmap! These documents provide detailed information on

(FPO)

point of contact should always be your FPO

performance reporting, including complete reporting requirements and instructions, guidance on the standardized collection of participant data, and submitting Quarterly Progress Reports.

Make sure your program staff has a firm grasp of all the performance reporting requirements in your H-1B Funding Opportunity Announcement (FOA) and the projected performance outcomes that have been identified in your grant program's Statement of Work (SOW). Use the Performance Reporting Checklist in Figure 1 below to ensure you have everything that you need for Performance Reporting:

Figure 1: Performance Reporting Checklist

Figure 1: Performance Reporting Checklist						
H-1B Funding Opportunity Announcement (FOA)	Your Program's Statement of Work (SOW)					
Are you aware of?	Are you aware of?					
✓ Allowable Grant Activities	☑ Program Design					
☑ Allowable Training and Services	☑ Target Population					
☑ Participants Eligible to Receive Training	☑ Training and Services					
	☑ Target Performance Outcomes					
— PERFORMANCE REF	PORTING CHECKLIST —					
☑ What documents do I need to review?						
■ H-1B FOA						
My grant program's Statement of Work						
 My target performance outcomes (submiduring the compliance review process) 	tted with your SOW or revised					
☑ How do I learn about the performance reporti	ng requirements for this grant?					
■ Review the <u>H-1B Performance Reporting</u>	Handbook					
☑ What are the H-1B PIRL Data Elements?						
■ Review the <u>ETA-9172 DOL PIRL for H-1B</u>	<u>Grants</u>					
See Sample Data Files and Participant Re	<u>cords</u>					
☑ Where do I go to find more information?						
 Shared performance resources are posted <u>Resource</u> page on the Workforce GPS Col 						
☑ Who do I contact if I have a question?						
■ Contact the TechHire, SWFI or America's	Promise Team using the grant-specific email					

addresses for performance-related questions, with a cc to your Federal Project Officer

For all other grant related matters (non-performance reporting questions) your first

Assembling Your H-1B Grant Performance Reporting Team

Establishing Staff Roles and Responsibilities

A part of good grants management is to establish roles and responsibilities for your staff. This chart provides recommendations on how to establish staff roles and responsibilities for accessing and utilizing the Workforce Integrated Performance System (WIPS). WIPS is the performance reporting system H-1B grantees use to submit their quarterly progress reports.

Figure 2: Staff Roles and Responsibilities for Accessing WIPS

Staff Role	Action
 Case Manager, Program Coordinators, Training Partners, Service Providers, Employers 	✓ Collect participant data✓ Track participant data using internalMIS systems
Authorized Representative,Program Director	✓ Secure Personally Identifiable Information
Program Director or Manager,Data Managers, IT Staff	 ✓ Upload data files into WIPS ✓ Resolve data file errors ✓ Troubleshoot issues in WIPS
Authorized Representative	✓ Coming Soon! Certify Quarterly Performance Report (QPR) form

We also suggest H-1B grantees identify the staff responsible for the following tasks:

Collecting Participant Data

This will vary depending on the service providers for your grant. Although training providers, employers, workforce agencies, or other types of service providers won't access WIPS directly, it's important to establish communication between the Grant Program Manager/Director and those collecting data directly from participants. Participant-level data will always need to be stored and transmitted securely.

Grantees must secure Personally Identifiable Information (PII). When grantees collect this information from participants, grantee staff should ensure that that participants are informed of why they are being asked to provide their Social Security Number (SSN). Guidance regarding their handling and protection of PII is provided at <u>TEGL 39-11 and in the **H-1B Performance Reporting Handbook**</u>.

Uploading Data Files

Once necessary data is collected from participants, dedicated staff will need to ensure that data is saved as one of the appropriate file types (.csv file extensions) before being uploaded into WIPS. The grant program manager may likely be the staff to upload files and reports into WIPS each quarter. If this person leaves the grant program, please ensure that an appropriate staff member is familiar with this process and contact DOL through the appropriate H-1B program mailbox with any grant staff changes.

Certifying Reports

Only the Authorized Representative for your grant is permitted to certify quarterly progress reports.

FAQs

QUESTION: I'm a new grant program manager and I have new case managers working on this grant project. What do we need to do?

ANSWER: As a new grant program manager, the first step is to review the Workforce GPS performance resource page at H-1B Performance Reporting Resources for TechHire, SWFI and America's Promise Grants. All staff responsible for tracking program participant information should have a copy of the H-1B Performance Handbook, H-1B PIRL Data Elements, and reporting forms and templates. Staff also should be familiar with the grant's Statement of Work and grant specific FOA. This information will help ensure that all eligibility and program requirements are being met.

QUESTION: What happens if the original Authorized Representative is no longer the official representative for the grant?

KNOWLEDGE CHECK!

TOP Five Performance Reporting essentials that you should know!

- Quarterly Progress Report Deadlines
- 2. <u>H-1B Performance Reporting</u> Handbook
- 3. H-1B PIRL Data Elements
- 4. H-1B Community of Practice (CoP)
- 5. Your Grant Federal Project Officer

ANSWER: Contact your FPO to submit a grant modification to change the Authorized Representative on file at DOL.

QUESTION: What happens if I am late submitting a quarterly report?

ANSWER: Contact your FPO, and cc your grant program mailbox to let DOL know that you need additional time to submit your quarterly report.

QUESTION: Are Quarterly Progress Reports submitted with financial reports?

ANSWER: No. Financial reports are due at the same time as Quarterly Progress Reports, but are submitted via a separate electronic grantee reporting system. Your Username and Password for the WIPS system will not work in the Financial Reporting System.

Section 1: H-1B Grants Performance Reporting Requirements

H-1B Quarterly Progress Reports

H-1B grantees are required to submit Quarterly Progress Reports to DOL/ETA each reporting quarter, which includes an H-1B Quarterly Performance Report (QPR) and a Quarterly Narrative Report (QNR).

Quarterly Submission Process - WIPS

Grantees will use existing resources or develop their own internal management information system (MIS) or database system to track participant data described in the <u>H-1B PIRL Data Elements</u>.

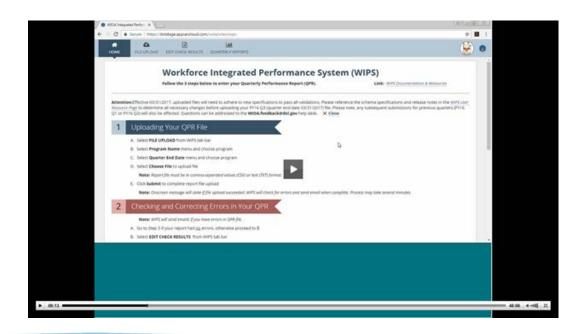
At the end of each quarterly reporting period, H-1B grantees will export their data files and upload them into WIPS. WIPS is a file-upload system that electronically generates grantees' participant level data into the H-1B Quarterly Performance Report (QPR) form.

What is WIPS?

WIPS is the online portal where H-1B grantees will upload their data files that will inform the H-1B QPR ETA Form.

Keep in Mind

- WIPS is exclusively a performance reporting system
- WIPS is not a case management system



Section 2: H-1B Data Elements

H-1B data elements are unique identifiers that enable DOL ETA to collect information required to assess the performance of Federal investments for various training and employment programs. H-1B data elements are defined in the <u>ETA-9172- DOL Participant Individual Records Layout (PIRL)</u>. These data elements are used to record participant-level data, track participant outcomes used for Quarterly Progress Reports, and to assess the grantee's internal progress.

<u>The ETA-9172- DOL Participant Individual Records Layout (PIRL)</u> includes five key sections: Individual Information, Program Participation Information, Services and Activities, Program Outcomes Information, and H-1B. Grantees are required to collect the data elements specified in these sections for H-1B Grants performance reporting purposes.

RESOURCE ALERT!

H-1B PIRL Data Elements

H-1B PIRL Data Elements Sample

DATA ELEMENT NO.	DATA ELEMENT NAME	DATA TYPE/ FIELD LENGTH	DATA ELEMENT DEFINITIONS/INSTRUCTIONS	CODE VALUE	H-1B PROGRAM REQUIREMENTS ¹	
200	Date of Birth (WIOA)	DT 8	Record the participant's date of birth.	YYYYMMDD	R	
201	Sex (WIOA)	IN 1	male. Record 2 if the participant indicates that she is female.	1 = Male 2 = Female 9 = Participant did not self- identify	R	

Each data element has a:

- Data number and name
- Data definition and instruction
- Code value

Additionally, each data element has its own:

- Edit check logic rules, corresponding error message and count of total errors
- Aggregation rules to inform how the data will populate the H-1B QPR

RELEVANT DEFINITIONS					
Data Definition and Instruction	Instructions on how to record the data element				
	Valid Values verify the input of each field of data				
Code Value	entered for format, length and in some cases value				
Code value	input. Errors column in the EDIT CHECK RESULTS				
	tab.				
Field Type/Length	IN – Integers are whole numbers (no				
rieid Type/Length	decimals allowed)				

	IN 9 – Number (Integer) with up to nine characters		
	DT 8 – Date with up to eight characters AN 2 –		
	Alpha-Numeric up to two characters		
Optional	Leave field blank or fill in, if applicable		
	Logical Rules are analytical validations to ensure data is accurately		
Edit Check Logic Rules	entered, including fields that are required which is typically		
	dependent on the data entered in other fields.		
Error Tuno	The error category that you will see if there is an error to your		
Error Type	data file		
Error Message	The message that you will see if there is an error to your data file		
Aggregation Rule	These are calculations that are used to populate the Quarterly		
Aggregation rule	Performance Reporting Form.		

TIPS:

- Your data file should be a comprehensive compilation of all participants served throughout the life of your grant. This will include all new participants served in the current reporting quarter and all participants served in previous quarters of your grant.
- If you are using an Excel data spreadsheet, updates to a participant record reflecting new program activities will be recorded in the DEs across your data file. New participants served will be entered as a new participant record and added as a new row of your data spreadsheet.
- A participant record should have a corresponding code value for each DE. In some cases, leaving
 the data field blank is an option if the DE does not apply to the participant.

An acceptable data file is submitted in csv format. This file will look similar to the sample diagram below:

Sample Data File Upload for Two Participant Records

111111111	1	19681106	1	9	0	0	1	0
22222222	0	19660420	2	9	0	0	0	0

Important note: This sample file displays two participant records with only nine DEs recorded. This file does not display all the DEs that would be collected and recorded in a complete WIPs file submission. For a full sample of what a typical file upload would look like, please refer to our Sample File Upload and tip sheets located at the **H-1B Grants Performance Reporting Resource Page** on WorkforceGPS.

These participant records will be saved as one data file and submitted to DOL by using the file-upload reporting system WIPS.

Section 3: Establishing Your Process for Performance Reporting

ETA wants to ensure your data collection efforts are as seamless and accurate as possible with minimal burden. And ultimately, to reflect the great work and impact your program is having on the workforce. To accurately and effectively track participants, there are a few things grantees must do:

- 1. Determine participant eligibility
- 2. Collect participant data
- 3. Track participant data
- 4. Update participant data as needed

Determining Participant Eligibility

Before collecting participant data on an individual, first establish whether an individual is eligible for your H-1B training program and activities. As part of your process to determine participant eligibility, some sample questions might include:

- Is the individual eligible based on the grant's H-1B FOA?
- Is the individual eligible based on the grant Statement of Work (SOW) that was submitted to DOL?
- Is the participant a suitable candidate for the level of training that is offered by this program?
- Are there any prerequisite education/skills needed to be eligible for the training offered?

Gathering the information needed to inform the H-1B data elements should be an integral part of your participant on-boarding process (including assessment, intake, and orientation). Tracking this information in an electronic format will allow grantees, employer partners, training providers and other stakeholders the ability to track outcomes in a systematic way that will ensure consistency and accuracy.

Ongoing Case Management

Once a participant is determined eligible for your grant's H-1B program, it will be essential to maintain case files for all participants using your internal database system.

- Your case management system should include a method for tracking all data elements upon intake and throughout the period a participant is provided grant-funded services.
- In some cases, training providers may use your system as a mechanism for tracking training participant information in an electronic format that can be easily accessible to you, the grantee.

Collecting Participant Data

HOT TIPS

Here are some tips to help improve the data collection process between program grantees, employer partners and education and training providers:

- Develop an electronic case management system that can be transferable between appropriate program partners in order to better assist the development and submission of quarterly reports to DOL.
- Ensure all data elements are reviewed and definitions are understood by all partners before deciding how to answer the data element code values for a participant.
- Ensure that all relevant program partners and training participants understand why certain information is collected, where it is sent and for what purpose.

For example, often training participants are handed a paper form to fill out basic details, which is handed back to the training provider with minimal face-to-face interaction. Unless there is an intermediary, like a case manager, the need for this information may not fully explain or understood.

- Add disclaimer language and guidance during the enrollment process so participants will understand why certain information is being collected on them
- Add relevant dates to the enrollment form

Participant Intake

As an individual is determined eligible for your specific program activities, you will need an intake process for assessing and collecting information from this individual. An intake process could entail simple processes such as:

- Completing intake forms
- Conducting an intake Interview
- Hosting intake sessions and/or other orientation activities

Guidance provided by ETA on H-1B grants performance reporting can be used by grantees to explain the reason for collecting participant information. Providing participants an explanation for why the information is being collected may increase the likelihood that you will get this information for reporting purposes.

Intake Forms

Your program's participant intake and/or enrollment form(s) should include questions that help inform all relevant initial data required for H-1B performance reporting; this might include date of entry into the program, age of the participant, employment status at program entry, or other relevant information.

The H-1B data elements have specific definitions that you can use as questions to develop your intake and enrollment forms. Some of these questions can be transferred on to a form to ensure they are 1) being asked in a way that explains the purpose, and 2) ensures the questions are consistent with how DOL will need to report outcomes based on the questions asked.

Sample Use of Data Elements to Collect Race/Ethnicity Information

Using the data elements, the third column below is an example of how these data elements could be converted into questions to include on an intake/enrollment form.

Figure 5: Converting Data Elements into Enrollment Questions

	rigare 3. Converting Data Elements into Enforment Questions							
DE#	Data Element	Description	Sample Intake Form Question					
210	Ethnicity Hispanic/ Latino	Record 1 if the participant indicates that he/she is a person of Cuban, Mexican, Puerto Rican, South or Central American, or other Spanish culture in origin, regardless of race. Record 0 if the participant indicates that he/she does not meet any of these conditions. Record 9 if the participant did not self-identify his/her ethnicity.	Question One: Do you self-identify as a person of Cuban, Mexican, Puerto Rican, South or Central American, or other Spanish culture in origin, regardless of race? YES/NO					
211	American Indian or Alaska Native	Record 1 if the participant indicates that he/she is a member of an Indian tribe, band, nation, or other organized group or community, including any Alaska Native village or regional or village corporation as defined in or established pursuant to the Alaska Native Claims Settlement Act (85 Stat. 688) [43 U.S.C. 1601 et seq.], which is recognized as eligible for the special programs and services provided by the United States to Indians because of their status as Indians. Record 0 if the participant indicates that he/she does not meet any of these conditions. Record 9 if the participant did not self-identify his/her race.	Question Two: Do you self-identify as a person having origins in any of the original peoples of North America and South America (including Central America), and who maintains cultural identification through tribal affiliation or community recognition? YES/NO					

H-1B Grant Program Grant Name:_ _____Case Manager: _____ PARTICIPANT CONTACT INFORMATION First Name: ____ Middle Name: _____ Last Name: _____ Address: Phone Number: _____ Email Address: _____ PARTICIPANT DEMOGRAPHICS * Social Security Number:_____ Date of Birth: ______ Gender: ____ (Male) ____ (Female) Do you self-identify as a person of Cuban, Mexican, Puerto Rican, South or Central American, or other Spanish culture in origin, regardless of race? YES/NO Do you self-identify as a person having origins in any of the original peoples of North America and South America (including Central America), and who maintains cultural identification through tribal affiliation or community recognition? YES/NO

Figure 6: Sample Participant Intake Form

Collecting Personally Identifiable Information (PII)

Grantees may possess large quantities of PII for all program participants. This information is generally found in personnel files, participant data sets, performance reports, program evaluations, grant and contract files, and other sources. The Office of Management and Budget (OMB) defines PII as information that can be used to distinguish or trace an individual's identity, either alone or when combined with other personal or identifying information that is linked or linkable to a specific individual. Grantees are required to protect PII when transmitting information, but are also required to protect PII and sensitive information when collecting, storing, and/or disposing of information as well.

All H-1B grantees are asked to collect Social Security Numbers (SSNs) for all participants served with Grant funds and report outcomes to ETA. Grantees have reported that employer partners and training providers were sensitive to the collection of SSNs and forms that included questions identifying race and/or ethnicity. Participant intake forms should include sample disclaimer language around the collection of Social Security Numbers (SSNs).

ETA, on behalf of the grantees, will work with its State partners to match SSNs with employment data available from State Unemployment Insurance (UI) and other administrative wage records (e.g., Federal and Military employment). This matching procedure is necessary in order for ETA to collect consistent and reliable aggregate outcome information for each grantee by calculating a set of *Common Performance Measures* that includes entry into employment, employment retention, and six-month average earnings. The <u>H-1B Performance Reporting Handbook</u> provides more information on the collection of SSNs to help you and your service and training providers and employer partners during this process.

HOT TIPS

Here are some tips to help protect PII:

- Before collecting PII, have participants sign release forms acknowledging the use of PII for grant purposes only.
- Whenever possible, ETA recommends the use of unique identifiers for participant tracking instead of SSNs. While SSNs may be initially required for performance tracking purposes, a unique identifier could be linked to each individual record. Once the SSN is entered for performance tracking, the unique identifier would be used in place of the SSN for tracking purposes. If SSNs are to be used for tracking purposes, they must be stored or displayed in a way that is not attributable to a particular individual, such as using a truncated SSN.
- Ensure the collection method is sophisticated enough to securely store participant information including PII.
- Use appropriate methods for destroying sensitive PII in paper files (i.e., shredding) and separately deleting sensitive electronic PII.
- Do not leave records containing PII open and unattended.
- Store documents containing PII in locked cabinets when not in use.
- NEVER send DOL or DOL staff your participant records or data files with sensitive PII.
- Immediately report any breach or suspected breach of PII to the FPO responsible for the grant, and to ETA Information Security at and follow any instructions received from officials of the Department of Labor.

Disclaimer Language on the Collection of Personally Identifiable Information (PII):

Grantees may use the following sample text to inform participants how PII is being protected and why SSNs are being collected:

*This project was funded by a grant awarded under the H-1B grants, as implemented by the U.S. Department of Labor's Employment and Training Administration. The collection of this information helps to track the long-term success of this training program. Your personal information is kept confidential and secure and will not be shared with any outside agencies other than those involved with the support or oversight of the H-1B grant received by <u>Sample Community College</u> and issued by the U.S. Department of Labor. Your information will never be sold or shared with third party agencies through your participation in grant supported training activities. Please direct any additional questions concerning the use of your personal information to Jane Green, Program Director at 856-691-XXXX.

In addition to requesting a range of information from project participants, including demographic information, the use of your Social Security Number is also requested in order to access wage and employment information through state databases. Although you cannot be denied service for failure to provide your Social Security Number, we strongly encourage you to do so in order to enable the project to quantify specific employment-related outcomes. Your personal information will be kept confidential.

Tracking Participant Data

In preparation for quarterly performance reporting, grantees should develop an internal record-keeping system or use existing resources to track each participant receiving H-1B grant-funded services in order to capture information and other data required to report the quarterly progress of the grant program. This management information system could be as sophisticated as an Access database, or as simple as an Excel spreadsheet.

All participants that your program serves should be entered into your organization's internal participant data tracking system that is aligned with the H-1B PIRL Data Elements. The system must be able to save or export participant records as one CSV data file. More information on tracking participant data can be found in Section 4: Developing Data Files for Performance Reporting.

HOT TIPS

- Make sure your system includes EVERY H-1B required data element as a data field entry for each participant record.
- A participant record should have a corresponding code value for each data element.
- In some cases, leaving the data field blank is an option if the data element does not apply to the participant.
- Ensure any entities collecting participant data such as sub-grantees and contractors are collecting the same required participant information. The information collected should be based on the data elements provided in the H-1B Performance Reporting Handbook.

Section 4: Developing Data Files for Performance Reporting

Data files are raw files that contain participant records collected from each participant served using H-1B grant funds. Each record will reflect the activity for each participant based on the **H-1B PIRL** data elements.

Grantees may use existing resources or develop their own internal Management Information System (MIS) or database system to track participant records as outlined in the <u>Amended ETA-9712 DOL PIRL for H-1B Grants</u>.

Tracking systems that create participant records must have the capability to transfer data files into WIPS using a CSV format.

Tracking Participant Records

Each participant served in your H-1B grant-funded program should have a case management record that reflects all the required H-1B data elements needed for performance reporting. For each participant record, a simple Excel spreadsheet can capture data elements represented in each row, and the following columns to record the participant code value for each data element.

Below is a sample of five participant records tracking the activities of each participant as it aligns with the H-1B data elements.



Figure 8: Sample Case File for Five Participant Records

SAMPLE CASE FILE FOR FIVE PARTICIPANT RECORDS

Data Number (D_E_ID)	100	101	200	201	202
Data Element Name	Identifier	State Code of Residence	Date of Birth	Sex	Individual with a Disability
Participant 1	47839340494839	GA	19981106	1	1
Participant 2	29394846282733	GA	19960420	2	0
Participant 3	38372638272926	GA	19970730	2	0
Participant 4	29202839473829	GA	19900603	2	0
Participant 5	10293837463837	GA	19920218	1	9

NOTE: These are just samples and therefore do not list every data element that will be included in your file. Participant records include Data Elements 100 – 2700 even if the value is blank or equal to zero.

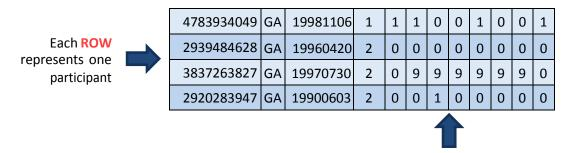
Create a Data File to Upload to the WIPS System

Reviewing the Excel document described in above, you will see that each participant record has all the code values noted across the spreadsheet. Make sure that your data file does not include participant names, data element headers, additional rows, blank entries when code values are required, or a null value instead of a blank or a space. Spaces are counted as a code value.

HOT TIPS

- Always make changes to your master database, not the CSV file that you upload to WIPS.
- Create a dedicated file folder for every reporting quarter
- Develop a consistent file-naming convention that will allow you to track the latest data file that was uploaded in WIPS.

SNAPSHOT DATA FILE:



COLUMNS represent each data elements code value per participant

Section 5: Accessing the H-1B Workforce Integrated Performance System (WIPS)

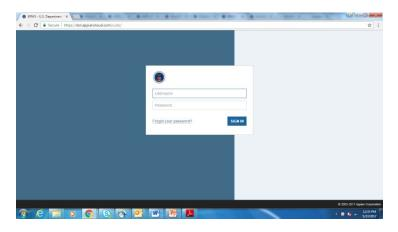
The WIPS Performance Reporting System is an online, password-protected system that allows grantees to upload, certify and submit their quarterly progress reports to the Department of Labor as outlined in the H-1B FOA requirements.

Access will be given by DOL/ETA to the authorized representative. Grantees do not request access from DOL/ETA. WIPS may be accessed by entering the following URL address: https://dol.appiancloud.com/suite/.

For further questions please refer to the <u>WIPS</u>

<u>Quick Reference Guide</u>. More WIPS details

<u>coming soon!</u>



Generating a Quarterly Performance Report

Once your data file passes the validation process, WIPS will generate the H-1B QPR, available in the "Quarterly Reports" tab.

WIPS Data Aggregation Rules

WIPS has a set of data aggregation rules that generate the performance outcomes reported in the H-1B QPR form based on the data file submitted by each grantee. Each aggregation rule correlates with various data elements and code values, as well as key dates entered for each participant.

Coming soon! We will develop several TA resources describing how each performance outcome is calculated for the previous, current quarter or cumulative-to-date columns of the H-1B QPR form.

Certify Quarterly Report

It is the responsibility of the Authorized Representative to make sure that data submitted is true and correct, and that it is accurate to the best of his or her knowledge.

PY 20xx Qtr x H-1B Grants (Generated via WIPS:	Date Time				
Time Period: (choose only one)		□ Current Quarter	☐ Grant to Date			
REPORTING PERIOD COVERED: mm/dd/yyyy - mm/dd/yyyy						
Grant Number:	Grantee		Grant Type:			

Name:	
H-1B Performance Outcome Measures	Total
A. GRANT SUMMARY INFORMATION	
1. Total Exiters (Cohort Period: mm/dd/yyyy - mm/dd/yyyy)	
Total Partici pants Served (Cohort Period: mm/dd/yyyy - mm/dd/yyyy)	
3. New Participants Served (Cohort Period: mm/dd/yyyy - mm/dd/yyyy)	
B. PARTICIPANT SUMMARY INFORMATION (Cohort Period: mm/dd/yyyy - mm/dd/yyyy)	
Gender	
1a. Male	
1b. Female	
Ethnicity/Race	
2a. Hispani c/Latino	
2b. American Indian or Alaskan Native	1
2c. Asian	
2d. Black or African American	
2e. Native Hawaii an or Other Pacific Islander	
2f. White	
2g. More Than One Race	
Education Status at Participation	
3a. Secondary School Graduate or Equivalent	
3b. Completed 1 or more years of Postsecondary Education	
3c. Postsecondary Certification, License, or Educational Certificate (non-	
3d. Associate's Degree	
3e. Bachelor's Degree or Equivalent	
3f. Advanced Degree Beyond Bachelor's Degree	
Other Demographics (as it applies)	
4a. Youth and Young Adults, Ages 17-24	
4b. Individuals with a Disability	
4c. Individuals with Limited English Proficiency (English Language Learners)	
4d. Individuals with Criminal Records (Ex-Offenders)	
4e. Eligible Veterans	
4f. Low-income individuals	
4g. Individuals 55 years and Older C. EMPLOYMENT STATUS AT PARTICIPATION	
	
1. Unemployed Individuals	
2 Underemployed Worker	
3. Long-term unemployed (27 or more consecutive weeks)	
4. Incumbent Workers	
5. Dislocated Workers	
D. PROGRAM SERVICES AND TRAINING ACTIVITIES	
Parti a pant Services	
1. Received Case Management Services	
2. Received Assessment Services	
3. Received Supportive Services	
4. Received Specialized Participant Services	
5. Participated in Paid Work Experience or Internship	
Training Services	
6. Began Receiving Education/Job Training Activities	T
6a. Entered On-the-Job Training Activities	
6b. Entered in Incumbent Worker Training Acctivities	
6c. Participated in Registered Apprenticeship	
E. TRAINING PROGRAM OUTCOMES	
Number Completed Education/Job Training Activities	
1a. Number Completed On-the-Job Training Activities	
Credential Outcomes	
Completed Training Program Activities and Obtained a Credential	
3. Total Number of Credentials Received	
F. EMPLOYMENT OUTCOMES	
1. Entered Unsubsidized Employment	
1a. Entered Unsubsidized Training-Related Employment	1
2. Incumbent Workers that Retained Current Position	1
3. Incumbent Workers that Advanced into New Position	1
G. WIOA PRIMARY INDICATORS OF PERFORMANCE	
1. Employment Rate (Q2) (Cohort Period: mm/dd/wyy - mm/dd/wyy)	+
2. Employment Rate (Q4) (Cohort Period: mm/dd/yyyy - mm/dd/yyyy) 3. Mydian Engines (Cohort Period: mm/dd/yyyy - mm/dd/yyyy)	+
3. Median Earnings (Cohort Period: mm/dd/yyyy - mm/dd/yyyy)	+
4. Credential Rate (Cohort Period: mm/dd/yyyy - mm/dd/yyyy)	+
5. Measurable Skill Gains (Cohort Period: mm/dd/yyyy - mm/dd/yyyy)	+
6. Effectiveness in Serving Employers (Retention with the Same Employer 2nd and 4th Quarter After Exit)	
(Cohort Period: mm/dd/yyyy - mm/dd/yyyy)	

FAQs

QUESTION: What do we submit in WIPS?

ANSWER: Grantees will upload a data file that generates an H-1B Quarterly Performance Report form. The data file will need to be uploaded in WIPS before the Grant Authorized Representative can certify the Quarterly Performance Report and officially submit to DOL/ETA.

QUESTION: What is CSV format?

ANSWER: CSV means: Comma Separated Values. Only CSV formatted files is the can be uploaded into WIPS.

QUESTION: How do we make changes to a data file that has been submitted in WIPS?

ANSWER: If a data file is incorrect, you can upload revised data files for the reporting quarter until the data is error-free. Once an H-1B QPR form has been generated and certified it cannot be revised. If an H-1B QPR form has been generated and certified but later found to have errors, please contact your respective H-1B grantee mailbox. Please include your grant name, grant number and contact information.

QUESTION: Can we enter individual case files and notes into WIPS?

ANSWER: No. WIPS is not a case management information collection system. Grantees should manage their case files in the way that is best suited to meet their needs.

QUESTION: Once the participant data is uploaded to WIPS, is there any reason for the participant information to be maintained by the grantee?

ANSWER: Yes. It is the responsibility of the grantee to maintain all participant records as in accordance with the requirements of the grant FOA. Case files will need to be accessible to Federal Project Officers (FPO) during site visits.

QUESTION: What do we do if there is a technical problem in WIPS?

ANSWER: If you encounter a technical problem with WIPS, please contact the **WIOA Help Desk** at <u>WIOAHelpDesk@dol.gov</u>. Please include your grant name, grant number and contact information.

QUESTION: What do we do when we have a grant performance-related question?

ANSWER: If you have a performance related question, please contact your **grant mailbox at SWFI@dol.gov**, **TechHire@dol.gov**, **or AmericasPromise@dol.gov**. Please include your grant name, grant number and contact information.

H-1B Grants Performance Reporting Technical Assistance Resources

Performance Policy Guidance for H-1B Grants

- H-1B Grants Performance Reporting Handbook & WIPS Reporting Guidance (H-1B Performance Handbook): This resource provides performance reporting guidance and instructions for H-1B America's Promise, Strengthening Working Families Initiative (SWFI), and TechHire Partnerships grants.
- H-1B Grants Interim Reporting Guidance: Prior to the release of the web-based WIOA Integrated Performance System (WIPS) management information system (MIS), H-1B TechHire, SWFI, and America's Promise grantees will be required to follow an interim reporting process for submitting quarterly progress reports. You can find the most current version of this reporting guidance and associated documents on the link above.
- Suggested QNR for H-1B AP, SWIFI and TechHire Grantees: The Quarterly Narrative Report (QNR) is a summary of grant activities that occurred during the reporting quarter. This report provides ETA information on program activities including information that cannot easily be captured using data alone.
- Amended ETA-9712 DOL PIRL for H-1B Grants: This resource is the most recently proposed, amended data elements for the performance reporting requirements of your H-1B grant. It is a key part of the Department of Labor (DOL), Employment and Training Administration (ETA)'s information collection request (ICR) titled "Workforce Innovation and Opportunity Act (WIOA) Performance Accountability, Information and Reporting System."

Performance Reporting Technical Assistance

- H-1B Performance Reporting Technical Assistance Webinar: H-1B TechHire, SWFI, and America's Promise grantees were invited to join the "H-1B Introduction to Performance Reporting" webinar on June 27, 2017. The webinar recording, PowerPoint slides and related resources are still available on this page if you were not able to join. If you have questions about this webinar, please email your program's grant-specific mailbox.
- Sample Case Management and Data File: This resource is designed to assist H-1B TechHire, SWFI and America's Promise grantees with examples and instructions for data file preparation that is necessary to report quarterly performance data into the Workforce Integrated Performance System (WIPS).
- H-1B Performance Reporting Tutorial: Preparing Data Files for WIPS: This resource is one of a series of technical assistance pre-recorded tutorials that will support H-1B TechHire, SWFI, and AP efforts for H-1B Performance Reporting and submitting data files in the WIOA Workforce Integrated Performance System, or WIPS.